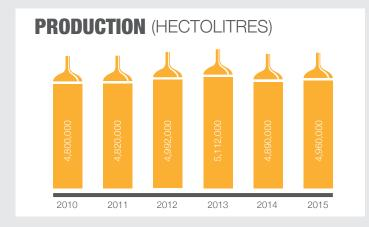
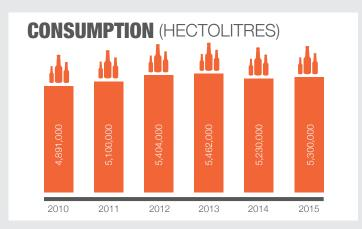
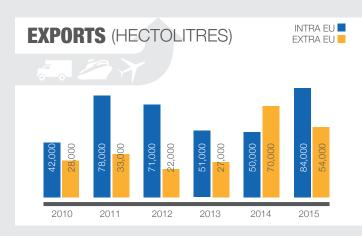
## **KEY FIGURES 2015**BULGARIA











CONSUMPTION
ON-TRADE VS OFF-TRADE
22% | 78%





**CONSUMPTION**PER CAPITA

74 LITRES / YEAR



